EPNT-1



ANTENNAS | EPNT-1 SERIES

X-POLARISED, OMNI-DIRECTIONAL, 5G/LTE & WI-FI CPE

617 - 3800 MHz, 5 dBi; 4x4 LTE/5G (MIMO); 2x2 Wi-Fi (MIMO)





617 - 960 MHz:

1710 - 2700 MHz;

3400 - 3800 MHz

2.4 & 5 GHz



5 dBi

4X4 MIMO



Increase



Omni-

Directional





4G LTF











CBRS Band

- Antenna enclosure with high performance antennas
- Wideband 4x4 MIMO 4G/5G antenna
- 2x2 MIMO dual-band 2.4 GHz and 5 GHz Wi-Fi antennas

Fire Resistant -40°C to +80°C

- Cross polarised antennas for improved performance
- IP65 weather/dust and vandal resistant enclosure

Product Overview

Poynting Antennas introduces its all-new antenna enclosure range, the ePoynt series. The ePoynt enclosures are designed to fit a variety of router modules, transforming the antenna enclosure into a Customer Premises Equipment (CPE) – just add your own LTE/5G router. The ePoynt enclosure can accommodate routers up to the size of 185 x 145 x 45 mm³. The ePoynt-1 (EPNT-1) combines our cross-polarised omnidirectional antennas for enhanced performance. This is ideal in built-up areas where there are several base stations close by, but where higher stability and throughput is required due to its enhanced MIMO configuration.

The EPNT-1 includes four cross-polarised antennas, making it ideal for 4x4 MIMO or dual 2x2 MIMO routers. The antennas offer wideband coverage from 617 to 3800 MHz, making it ideal for LTE & 5G implementation with a peak gain of 5 dBi. The EPNT-1 also includes two omnidirectional dual-band Wi-Fi antennas that cover the 2.4 GHz and 5 to 6 GHz Wi-Fi bands for 2x2 MIMO. The EPNT-1 enclosure was also designed to withstand adverse weather condition, making the antenna weatherproof and waterproof with an IP65 rating.

Features

- Ultra-wideband coverage for 2G, 3G, 4G and 5G
- Omni-directional antennas with peak gain of 5 dBi
- 4x4 MIMO for improved performance
- Wall, pole, and window mountable
- Weatherproof and waterproof enclosure (IP65)
- 1 x External USB ports, 1 x Ethernet port and 2 x External SMA connections for additional antennas

Application Areas

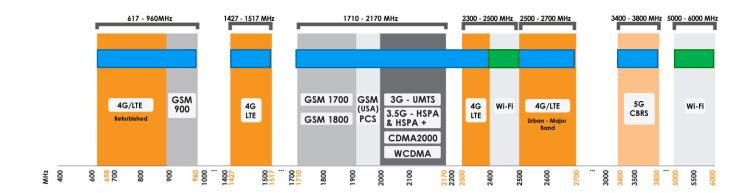
- Outdoor antenna for Fixed Wireless Access (FWA)
- Consumer 5G/LTE internet connectivity
- Industrial and commercial 5G/LTE deployment
- Urban and rural household reception enhancement
- Smart environmental, water systems for M2M & IoT Oil & Gas communication systems





Frequency Bands

The EPNT-1 is a CPE antenna that works from 617 – 960 MHz | 1427 – 1517 MHz | 1710 - 2700 MHz | 3400 - 3800 MHz and the following Wi-Fi frequency bands | 2400 - 2500 MHz | 5000 - 6000 MHz





Indicates the LTE bands on which EPNT-1 works



Indicates the WI-FI bands on which EPNT-1 works

Antenna Overview

	()	Wi Fi
Ports	Cell 1 & Cell 2 Main Cell 1 & Cell 2 Aux/Div	1 & 2
SISO / MIMO	4x4 MIMO	2x2 MIMO
Frequency Bands	617 - 3800 MHz	2400-2500 MHz 5000-6000 MHz
Peak Gain	5 dBi	7 dBi
Connector Type*	SMA (F)	SMA (F)

^{*}The connectors are factory mounted to the antenna Additional pigtails (not supplied) are required to connect the antenna to the router See accessories section at the end of this document for pigtail options offered



Pantone P 179-1C

Electrical Specifications - Cellular

617 - 960 MHz Frequency bands: 1427 - 1517 MHz

1710 - 2700 MHz

3400 - 3800 MHz 1 dBi @ 617 - 960 MHz

Gain (max): 2.5 dBi @ 1427 - 1517 MHz

5 dBi @ 1710 - 2700 MHz 4.5 dBi @ 3400 - 3800 MHz

VSWR: < 2.5:1

10W Feed power handling:

Input impedance: 50 Ohm (nominal)

Cell 1: ±45° Polarisation:

Cell 2: Vertical & Horizontal linear

Path to Ground: Yes

Electrical Specifications - Wi-Fi

2400 - 2500 MHz Frequency: 5000 - 6000 MHz

3 dBi @ 2400 - 2500 MHz Gain (Max): 7 dBi @ 5000 - 6000 MHz

VSWR: < 2.5:1

over 90% of the band

Feed power handling: 10 W

Nominal input impedance: 50 Ohm (nominal)

Polarisation: Vertical & Horizontal linear

Path to Ground: Yes

Product Box Contents

Antenna: A-EPNT-0001-V1-01

Ordering Information

Commercial name: EPNT-1

Order product code: A-EPNT-0001-V1-01

EAN number: 6009710922521 **Mechanical Specifications**

Product dimensions 260mm x 264mm x 168mm

Maximum router dimensions: 185mm x 145mm x 45mm

Packaged dimensions: 450mm x 270mm x 180mm

Weight: TBC

Packaged weight: TBC

Radome material: UV stable ASA

Brilliant White Radome colour:

Wall/Pole and Window Mounted **Mounting Type:**

Environmental Specifications, Certification & Approvals

Wind Survival: ≤220 km/h

-40°C to +70°C Temperature Range (Operating):

Environmental Conditions: Outdoor/Indoor

Water ingress protection ratio/standard: IP 65

Salt Spray: MIL-STD 810G/ASTM B117

Up to 98% Operating Relative Humidity:

Storage Humidity: 5% to 95% - non-condensing

Storage Temperature: -40°C to +70°C

Enclosure Flammability Rating: UL 94-HB

Impact resistance: IK 08

Product Safety & Complies with CE and RoHS standards **Environmental:**

*Routers/Router boards have their own operating temperatures as provided in their individual data sheets. Routers/router boards mounted within an EPNT-1 which is exposed to solar radiation will operate at 10-12°C above ambient temperature. Please take this into consideration and select your device to be used with the EPNT-1 accordingly.



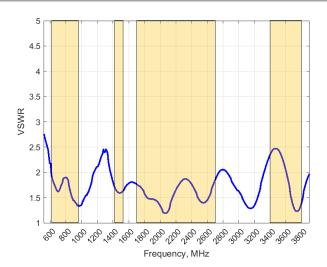






Antenna Performance Plots - Cellular

VSWR



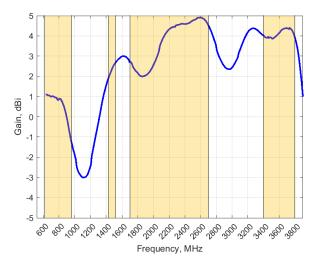
Voltage Standing Wave Ratio (VSWR)+

VSWR is a measure of how efficiently radio-frequency power is transmitted from a power source, through a transmission line, into a load. In an ideal system, 100% of the energy is transmitted which corresponds to a VSWR of 1:1.

The EPNT-1 delivers superior performance across all bands with a VSWR of 2.5:1 or better across all bands.

⁺Antenna VSWR measured without a cable

GAIN (EXCLUDING CABLE LOSS



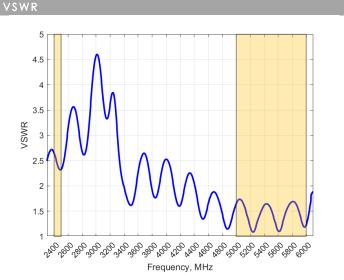
Gain* in dBi

5 dBi is the peak gain across all bands from 617 – 3800 MHz

Gain @ 617 - 960 MHz: 1 dBi Gain @ 1427 - 1517 MHz: 2.5 dBi Gain @ 1710 - 2700 MHz: 5 dBi Gain @ 3400 - 3800 MHz: 4.5 dBi

*Antenna gain measured with polarisation aligned standard antenna

Antenna Performance Plots -Wi-Fi



Voltage Standing Wave Ratio (VSWR)+

VSWR is a measure of how efficiently radio-frequency power is transmitted from a power source, through a transmission line, into a load. In an ideal system, 100% of the energy is transmitted which corresponds to a VSWR of 1:1.

The EPNT-1 Wi-Fi delivers superior performance across all bands with a VSWR of \leq 2.5:1 or better across all bands.

⁺Antenna VSWR measured without a cable

Gain (EXCLUDING CABLE LOSS)



Gain* in dBi

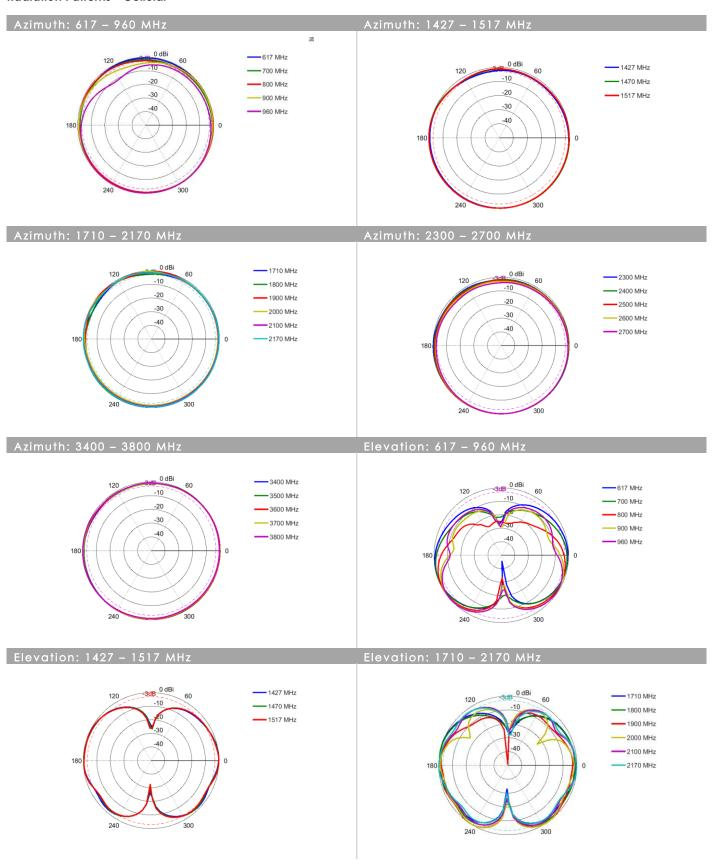
7 dBi is the peak gain across all bands from 2400 – 2500 MHz & 5000 – 6000 MHz

Gain @ 2400-2500 MHz: 3 dBi Gain @ 5000-6000 MHz: 7 dBi

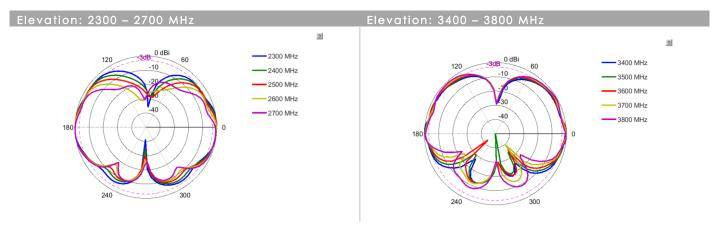
*Antenna gain measured with polarisation aligned standard antenna



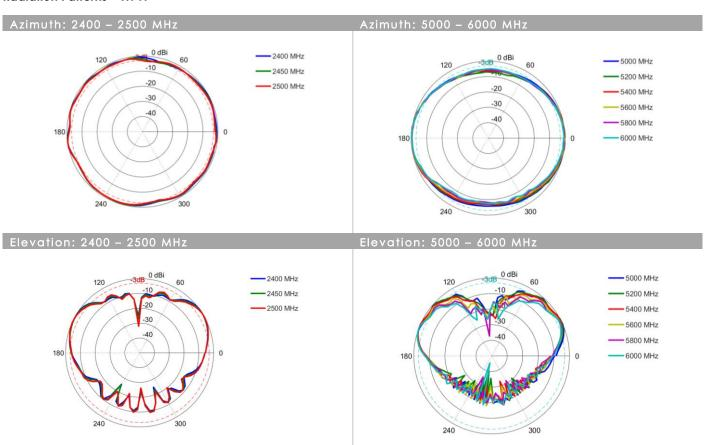
Radiation Patterns - Cellular





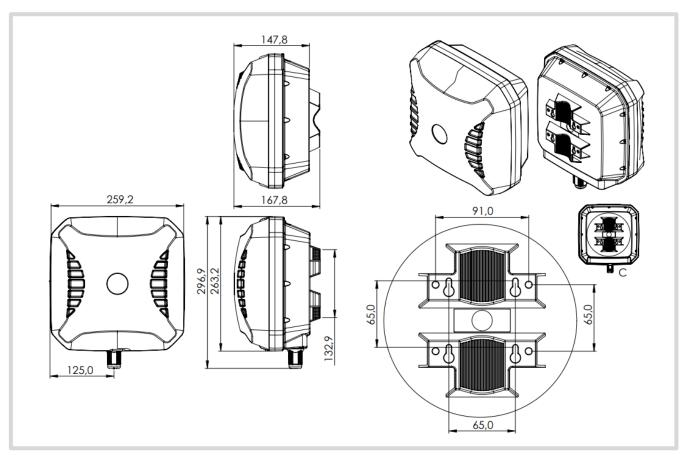


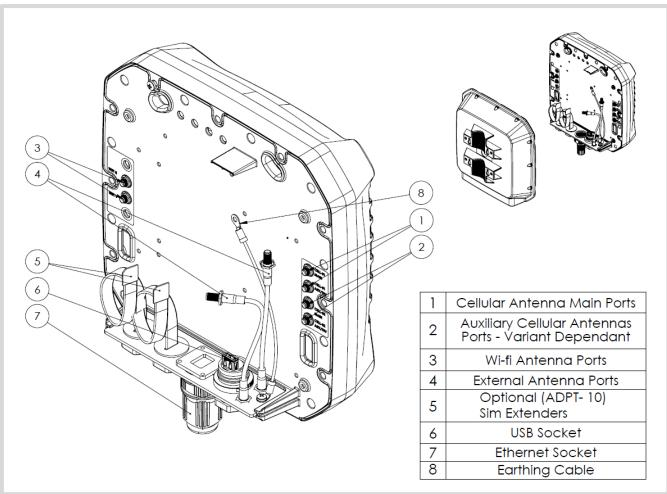
Radiation Patterns – Wi-Fi



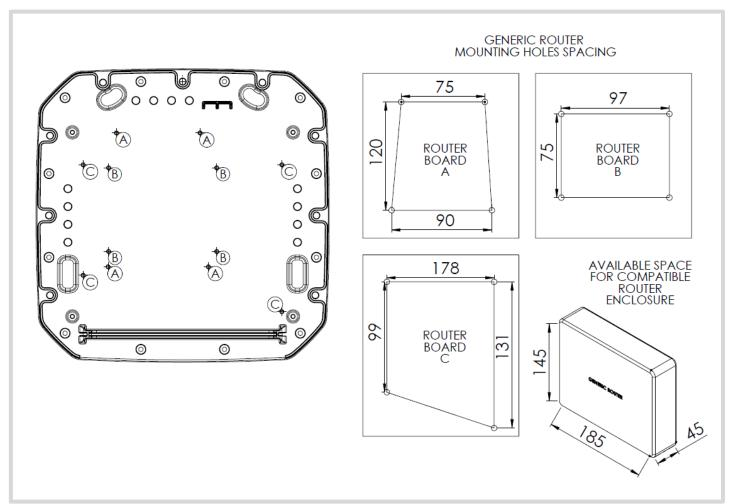


Technical Drawings



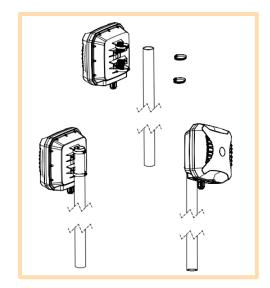






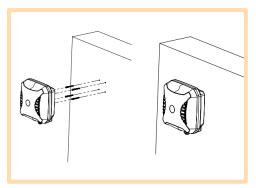


Mounting Options




Pole Mount

Pole mounting bracket used pipe clamps (included)



Wall Mount

Wall mounting bracket used with knock-in screws (included)



Window Mount*

Pole/Wall mounting bracket used with window suckers (included)

* Window mounting using suckers is a temporary solution provided for convenience. Ensure that the grounding cable used is strong enough to double as a safety fallback. For sturdier long-term mounting, consider the wall/pole mount options.



Additional Accessories



A-ADPT-010 SIM Extender



Various fly leads/pigtails available

- A-CAB-156: 250mm RG178 MCX (M) to RA SMA (M) Cable Assembly
- A-CAB-157: 250mm RG178 MMCX (M) to RA SMA (M) Cable Assembly
- A-CAB-158: 250mm RG178 U.FL (M) to RA SMA (M) Cable Assembly A-CAB-159: 250mm RG178 RA SMA (M) to RA SMA (M) Cable Assembly
- A-CAB-160: 250mm RG178 RA RPSMA (M) to RA SMA (M) Cable Assembly

Contact Poynting

Poynting Antennas (Pty) Ltd - Head Office

Unit 4, N1 Industrial Park Landmarks Avenue Samrand, 0157 South Africa

Phone: +27 (0) 12 657 0050 E-mail: sales@poynting.co.za **Poynting Europe**

Germany

Regus Business Center Neue Messe Riem Kronstadter Straße 4 81677 München

Phone: +49 89 208026538

E-mail: sales-europe@poynting.tech

Poynting USA

1804 Owen Court, Suite 104 Mansfield TX 76063 USA

Phone: +1 817 533-8130 **E-mail:** sales-us@poynting.tech